

2012-13 School Quality Snapshot

Glenwood Elementary

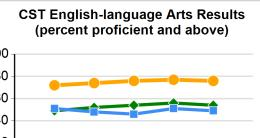
Conejo Valley Unified

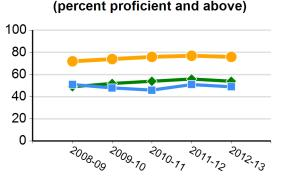
1135 Windsor Dr., Thousand Oaks, CA 91360

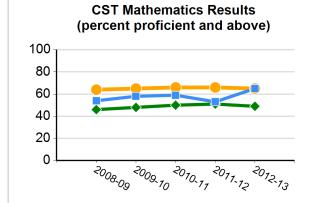
Grades Offered: K-5 Enrollment: 400

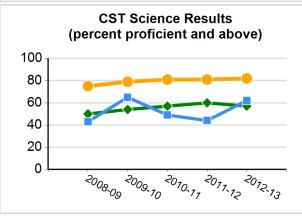
Charter: No Title I Funded: Yes

CDS Code: 56-73759-6055941









California's Academic Performance Index (API)		
2013 Growth API	808	
Growth from Prior to Current Year	18	
Met Schoolwide Growth Target	Yes	
All Student Groups Met Target	Yes	
2012 Base API State Rank	4	
2012 Base API Similar Schools Rank	4	
API Subgroup Performance - 2013 AP	I Growth	

	Met Target	Growth
African American or Black		
American Indian or Alaska Native		
Asian		
Filipino		
Hispanic or Latino	Yes	17
Native Hawaiian or Pacific Islander		
White		
Two or More Races		
English Learners	Yes	14
Socioeconomically Disadvantaged	Yes	18
Students with Disabilities		

Green = Student group met target

Red = Student group did not meet target

Blue = Student group is not numerically significant

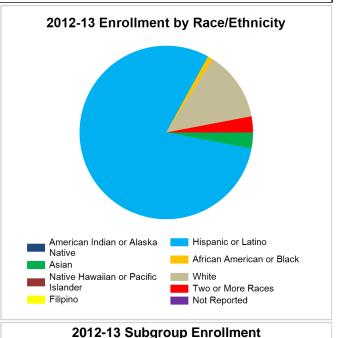
-- = Not enough students to report

CHART LEGEND:

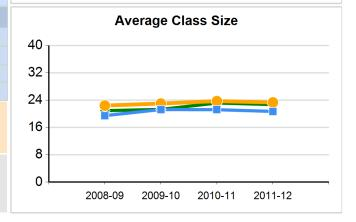


CST: CA Standards Test CDS: County-district-school

School and/or district information will not be displayed when data are not available or when data are representing fewer than 11 students.



English Learners 68% Socioeconomically Disadvantaged 86% Students with Disabilities 11%



2012-13 School Quality Snapshot

Glenwood Elementary

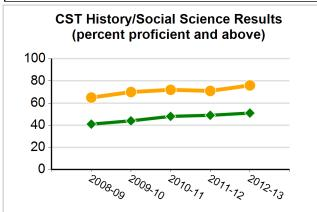
Conejo Valley Unified

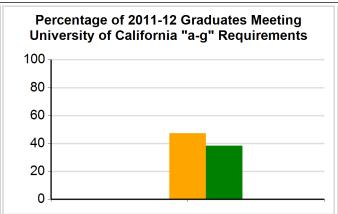
1135 Windsor Dr., Thousand Oaks, CA 91360

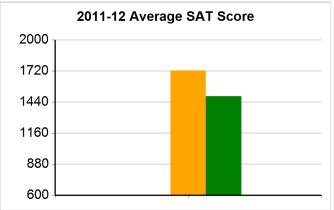
Grades Offered: K-5 Enrollment: 400 Charter: No

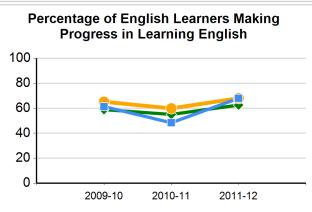
Title I Funded: Yes

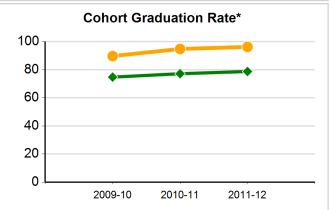
CDS Code: 56-73759-6055941

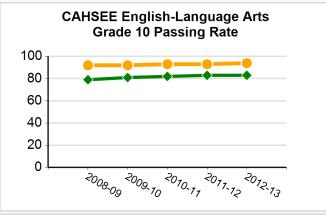


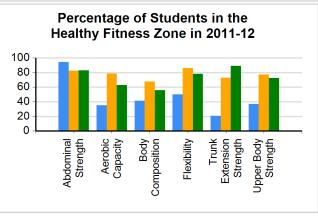


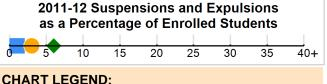










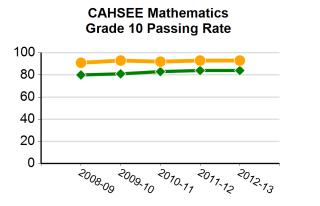




* Only three years of data are available

CAHSEE: CA High School Exit Examination **CST**: CA Standards Test

School and/or district information will not be displayed when data are not available or when data are representing fewer than 11 students.



Tom Torlakson